

Prospera Credit Union

Online Banking – Business Tips



Contents

Welcome to our new online banking platform	2
Business Services	
Transaction Manager	3
Account Consolidation Manager	4
Delegate Manager	4
View Transaction History	
Invoicing	6
Payroll	6
Business Products	7
Account Services	8
CDA Direct Deposit for Rusings	0
CRA Direct Deposit for Business	
Miscellaneous	8



Welcome to our new online banking platform

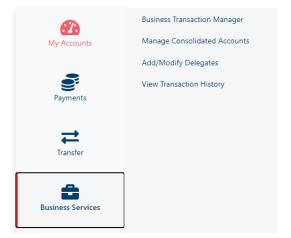
We are pleased to introduce our new online banking platform that features an updated modern design and a more responsive platform. This new platform includes all the same features you are used to and will allow us to provide new features in the future.

In this guide, you will find quick tips and visuals to help you navigate this new platform. If you still have any questions, please reach out to our Member Service Centre at 1 888 440 4480 or our 24/7 Online Technical Support at 1 888 884 4430 and they will be happy to assist.



All services can be accessed through the lefthand menu by clicking on the corresponding icon.

When clicking on the menu, a fly-out menu will appear. From the list, select the page you would like to go to by clicking on it.



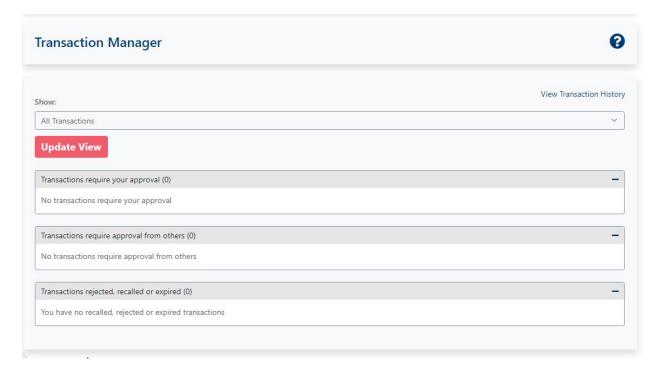


Business Services

Transaction Manager

In the transaction manager, you can view your transaction history by clicking "View Transaction History" in the top right corner above the drop-down menu.

You can also view any transactions that require your approval, approval from others or rejected, recalled or expired transactions. You can hide or expand these sections by clicking on the – sign.



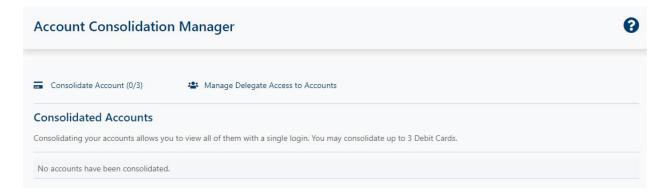
From the drop-down menu on the Transaction Manager Page, you have the following options:





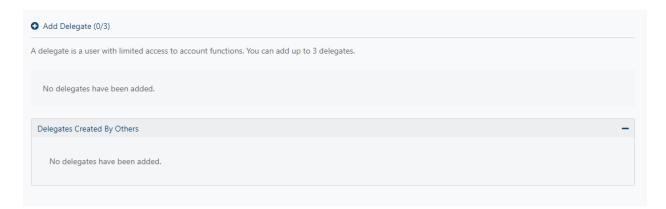
Account Consolidation Manager

From the account consolidation manager, you can view any of your accounts that have been consolidated, enabling a single view. Up to three accounts can be consolidated.



Delegate Manager

From the delegate manager, you can view delegates, or add new ones.



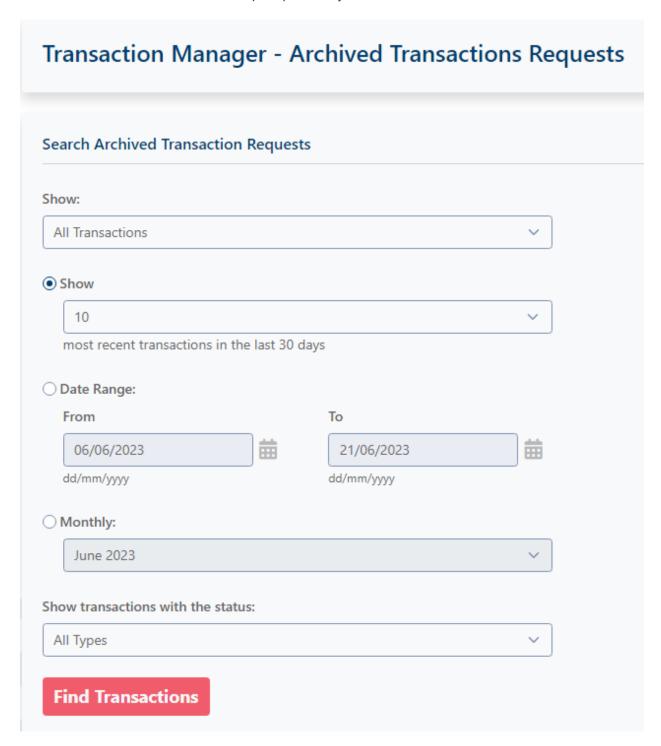
To add a new delegate, click on the blue plus icon and fill out the corresponding information.





View Transaction History

To search your archived transactions, enter the information on this page for your query and click the coral 'Find Transactions' button. This will then pull up a list of your transactions to view.





Invoicing

For some of our business banking members, this is a new feature that some may have not used before. You can select "start your free trial" as seen below. For more information on Business Invoicing, please view this video: **Business Invoicing - YouTube**



If you have already registered for invoicing, you can choose 'Invoicing' from the fly-out menu and you'll be able to create and send invoices. You can adjust the settings for your invoices from 'Business settings', and you can adjust any invoice related taxes.

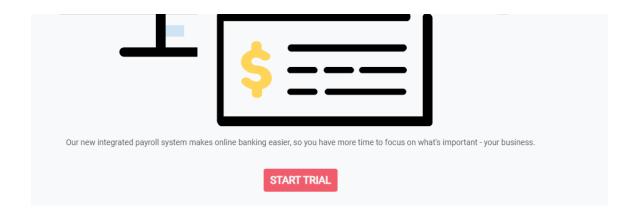
Invoicing

Business Settings

Business Tax Settings

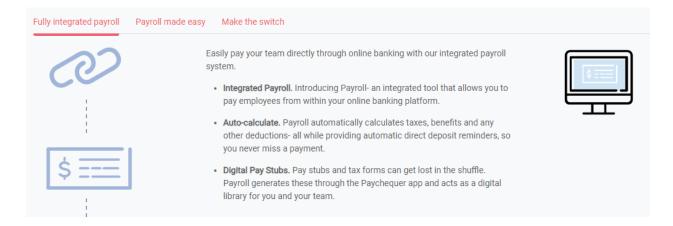
Payroll

If you are not enrolled in Payroll, you can select 'start trial' to enroll in this feature. For more information on Business Payroll, please view this video: **Prospera Credit Union Solution for local business - YouTube**





Below the payroll video on the payroll page, you can also find more information about our services:

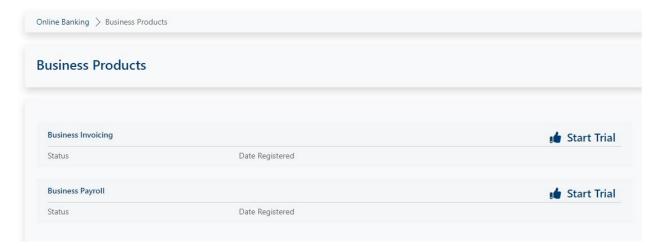


If you are already enrolled in our Payroll services, clicking on the 'Payroll' link will take you to the platform you already know and enjoy. You will be able to adjust payroll settings and create payroll.

Business Products



The Business Products link will take you to an overview of your products. From this page, you can start a trial, register, or deactivate products. It will also provide you with information regarding the status and the date that you registered.





Account Services

CRA Direct Deposit for Business



Business members also can set up their CRA Direct Deposit for Businesses.



Follow the prompts and provide the information necessary to complete set up.

Miscellaneous

At any point should you require additional help, look for the question mark icon on the screen and click it. A pop-up will open that will have a drop-down of available resources for you to view.



As a reminder, we're here to help. If you still have any questions, please reach out to our Member Service Centre at 1 888 440 4480 or our Online Technical Support at 1 888 884 4430 and they will be happy to assist.

